











The Biggest Choice of Composite Doors in the Midlands

Composite doors are the entrance doors of choice for most homeowners. At Frame Fast UK, we manufacture composite doors in more than 30 contemporary and traditional styles, in over 30 colours, with an extensive range of glazing designs to choose from. All for customers in the Midlands looking to find the right composite door for their projects.

Frame Fast composite doors feature high security multi-point locking as standard. Security is also enhanced by the door's rigid polymer subframe and high impact resistant GRP skin. A high density insulated core offers better thermal performance and superior weather seals keep out the wind and rain.

Every composite door gets fully inspected before it leaves our factory, so it's ready to fit, right first time. And because we manufacture the composite doors in our Derby factory you'll get it a lot quicker from Frame Fast.

To find a composite door truly unique to your project, take a look through all the options available from Frame Fast UK in this brochure. It includes all the design, performance and security details you need to find the perfect door.



Official Police Security Initiative





Introducing a brand-new and exclusive Pink Door Range in support of We Mind & Kelly Matters, which aims to raise awareness of mental health and try to prevent suicide.

Door Colour: Dusky Pink

Door Colour: **Pale Pink** Decorative Glass: **Spirit Pink**



In usual DOORCO fashion, we didn't stop at one pink door! We've created an exclusive collection with 3 new shades of pink and brand new exclusive glass options, some designed by Jeyda, and all produced for us by Regalead. The designs are completed with the stunning Rose Gold Sweet hardware from Brisant.

20% from all pink door blank sales will go to supporting the charity on awareness of better mental health. www.wemindandkellymatters.co.uk



copported by Regalead Sweet





Composite Construction and GRP Skins

Manufactured using grained reinforced GRP skins, our industry leading composite door slab is the closest in appearance to wood, but without the associated maintenance requirements. Maintaining the kerb appeal of traditional timber, the construction of our door surpasses other alternatives, incorporating an LVL (Laminated Veneer Lumber) subframe to provide the strength and rigidity required for modern homes. The door protects you home from the elements, but will have minimal thermal expansion and contraction rates under extreme temperature variations which is perfectly normal. The PU foam core meanwhile reduces heat loss, providing a high level of thermal performance.



Reglazeable Cassette System

The industry leading TriSys glazing system from ODL Europe, is a company with a 10+ year heritage in innovation, quality and added value. The game changing, 3 part TriSys glazing system allows easy installation of the glass option, and easy replacement if your choice of glass design were to change, or a breakage were to occur, without changing the front door.



Decorative Glass

RegaLead is the largest supplier of decorative components to the glass and door industry, trading in more than 80 countries. The company offers the widest range of traditional and contemporary glass designs, so our customers have infinite options for their front door. As well as being market leaders, innovation is key, with glass specifications providing the lowest U values of any decorative glass on the market; compliance with Document Q P1A (EN356) on Security Plus units, and the pioneering stainless steel lnox glass and glazing systems.

Glass Colour Options


Certain glass designs allow colour co-ordination of the glass to complement or contrast your choice of door colour. These are indicated by the above symbol.



0

Caming Colour Options

The Simplicity decorative glass is available in either Zinc or Brass caming to complement your door furniture. It is indicated by the above symbol.





Suited Furniture

A range of suited door handles, letterplates, door knockers and numerals are usually available, in chrome, gold, white, black and, style dependent, a selection in stainless steel which will be advised at point of order.



Security We recommend all doors should have the most up-to-date security hardware fitted, including multipoint locks and high security cylinders - currently specified as grade TS007.



Low Threshold


The majority of our doors will be fabricated with a Part M compliant low threshold. There is also the option for a low PVC or Standard PVC threshold to ensure you achieve the correct floor clearance.

Thermal Performance

Composite doors are much more thermally efficient than either timber or PVC, and our doors are manufactured to the highest quality standards, making them more thermally efficient by design.

The warm foam core allows the door to have a significantly better 'U' value than traditional timber doors, PVC skinned timber doors and steel doors, and our entire range meets with the requirements of the current Building Regulations.

There are various upgrades to glass options which increase the thermal performance of the door. The combination should keep your home warmer and could help reduce your energy bills.





Performance

Our door offers a truly appealing finish for the entrance of any home, with a high definition embossed and grained GRP outer skin which will look stunning for years to come. The door offers stability from the elements with its inner core of LVL encased with composite stiles and rails for protection against any water ingress. Our doors usually have a grained PVC edge to the hinge and lock side in either white, stain or paint finish.

The inner core is manufactured from high density polyurethane foam, which offers exceptional thermal

efficiency and will help to reduce energy bills in comparison with traditional wooden, steel or PVC skinned solid core doors.

Security - Keeping You Safe

We take security very seriously so we invested some years ago in a new breed of composite door with significantly improved security features which stand up to current and future security standards, including PAS 24 in line with Approved Document Q for new build.





Official Police Security Initiative

We recommend the use of multipoint locks as standard (which should be engaged at all times and not left on the latch) as well security hardware including TSOO7 standards, and high security cylinders with anti-pick, anti-bump and anti-snap capabilities. On certain style we would also recommend a high level, multipoint, slam shut lock with key entry plus security escutcheon, providing a traditional rim latch lock.

> Glass units which comply with Approved Document Q must contain one pane of class P1A (EN356) glass, which must be 6.8mm, security laminated. This is available as an option on glass within our doors at a reasonable additional cost.

Glass and Glazing -Making a Personal Statement

The visual impact of your door is enhanced by the choice of glass within. Depending on the style, you will have either a double or triple glazed unit, but all units are supplied as Energy Plus, incorporating 'Low E' glass and Argon gas filled. The glazing cassette system is re-glazeable and has passed the PAS 24 security attack tests. For back door applications you can even benefit from an integrated Venetian Blind, incorporating child-friendly, unobtrusive finger control and no loose cords.

Colours

With our high performance paint technology, we can offer a wide range of shades for all of our doors which can even complement the colour options on frames, and so providing a fantastic choice for the home. In most cases the doors come in white as standard on the internal side, however, for your own individual requirements we may be able to offer different or bespoke options, so please speak to our sales team for more information.

Traditional Doors

The range of traditional doors are designed to replicate the most popular timber doors and come with highly defined mouldings and realistic wood-grain embossing on the surface. Whether used in a Victorian home, a modern townhouse or a farmhouse cottage, these doors always add to the appearance of the entrance.

These doors are transformed by the choice of colours and decorative glass, with a vast array of door colours available and a huge range of glass options, from the simple diamonds of Classic, through to the stunning multi-faced bevelling and black chrome caming of Reflections, these doors can make a real statement.





Dual Glazed Arch

Page 12



Dual Glazed Rake

Page 12



Craftsman

Page 16



Page 16



Moon and Mids

Page 18

Half Arch Grid

Page 22



Page 18

Dual Glazed Page 12



Moon Grid Page 18



Half Glazed Grid Page 24



Tops and Mids

Page 20

3-Ouarter Glazed Page 26



Tops Only

Page 20

Cottage Diamond Page 28



6 Panel Solid

Page 20





Half Glazed Arch

Page 22



Page 30



Cottage Solid Page 30





Merion Page 32

8

Contemporary Doors

We manufacture our contemporary doors using either a Monza II, Flush or Farmhouse slab, giving your customer extra choice to ensure the door suits any home. Available with a range of carefully selected decorative glass options that enhance the look and feel of the door whilst maintaining the clean good looks.





Monza II Augusta Long

Page 36

Monza II Solid Page 36

Monza II Augusta Page 38



Monza II Square Page 40



Page 42

Oakmont Page 44

Twin Moon Page 46

Vilamoura

Page 47



Full Narrow Page 49

Inox Doors

For a more modern, European look, choose our lnox doors using the stunning Inox satinless steel frames. Speak to our Trade Counter for more information.



Inox Barcelona



Inox Nice

Inox Lyon



Inox Munich Inox Monaco





Inox Paris/Biarrtz

Sidelight Options

For larger openings, a range of sidelights to complement the composite door are available (see page 50). With a multitude of decorative and complementary glass choices, sidelights are designed to be an integral part of your entrance. For further details, speak to our sales team.



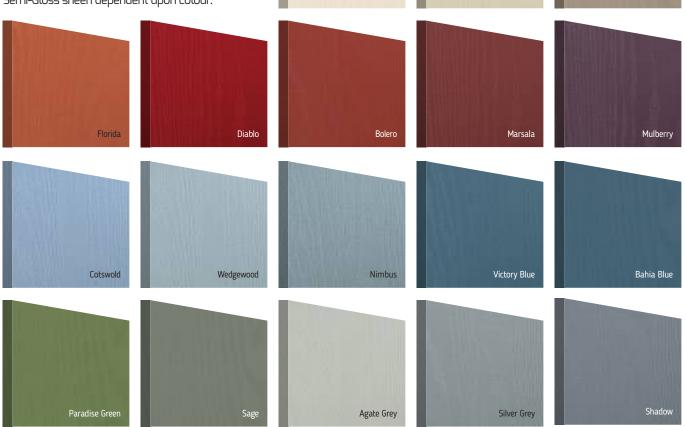
Door and Frame Colour Options

Our colour collection has been specially designed to help you put together the perfect colour palette for your door. Every home is different and our beautiful range of colours combines both muted heritage shades and bolder vibrant options, to harmonise with your home and to keeping it looking good for years to come.



Premium Colours

Our range of 37 premium colours are created using state-of-the-art coating technologies as used in the yacht industry. The paint has been prepared to the recommended gloss level which range from a Semi-Matt, Satin or Semi-Gloss sheen dependent upon colour.



Cream White

Clotted Cream

Sandstone



Dual Glazed

Traditional Doors



Our most popular composite door option which is now available in a choice of three glazing styles.



Dual Glazed



Dual Glazed Arch



Dual Glazed Rake





Door Colour: Slate
Decorative Glass: Prairie





Door Colour: Cotswold

Door Colour: **Anthracite Grey** Decorative Glass: **Greenwich**



Door Colour: **Chartwell Green** Decorative Glass: **Milan**



Door Colour: **Twilight** Decorative Glass: **Cotswold**

Door Colour: **Stormy Seas** Decorative Glass: **New Orleans**





Door Colour: **Marsala** Decorative Glass: **Beaumont**





Door Colour: **Caribbean Blue** Decorative Glass: **Trio Diamond**



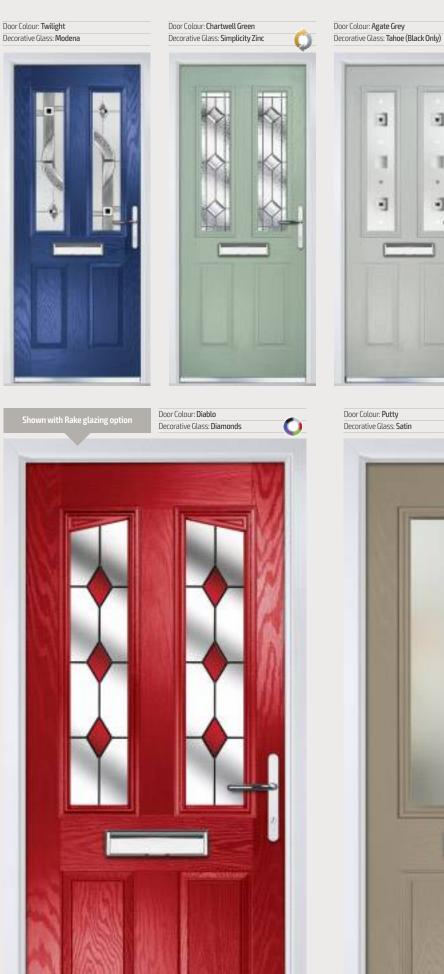
Door Colour: **California** Decorative Glass: **Classic**



Door Colour: Irish Oak Decorative Glass: Flair



Door Colour: Cream White Decorative Glass: Elegance



Decorative Glass: Roma

Door Colour: Clay

•

1

.

-

Decorative Glass: Satin



Craftsman

Traditional Doors





Reminiscent of the door styles of the 1930's, the Craftsman door is available as a solid door option as well as a glazed version.







Graftsman Solid

Door Colour: **Mushroom** Decorative Glass: **Reflections**







Door Colour: **Shadow** Decorative Glass: **Beaumont**



Door Colour: **Twilight** Decorative Glass: **Crystal Flowers**



Decorative Glass: Dorchester Amber

Door Colour: Clay

Door Colour: Victory Blue Decorative Glass: Prairie



Moon and Mids

Traditional Doors



A traditional favourite with just a hint of modern, the Moon and Mids is also available in Moon Only and Grid options as shown below.



Moon and Mids



Moon Only



Moon Grid









All of our composite doors are fabricated with a BSI PAS24 Enhanced Security rating, with a 3-Star barrel as standard.




Door Colour: **Slate** Decorative Glass: **Milan**



Door Colour: Victory Blue Decorative Glass: Kensington









Tops and Mids

Traditional Doors



The traditional six-panel door can be enhanced with either two or four small glazing details.



Tops and Mids



6 Panel Solid









Whether it's contemporary, classic or a more modern look you prefer, we have a wide range of hardware options to achieve your perfect look

Door Colour: **Stormy Seas** Decorative Glass: **Reflections**



Door Colour: **Putty** Decorative Glass: **Trio Diamond**



Door Colour: **Bahia Blue** Decorative Glass: **Milan**



Decorative Glass: Greenwich



Half Glazed Arch

Traditional Doors

Door Colour: Cotswold | Decorative Glass: Elegance

The large glazed area of the Half Glazed Arch can also be enhanced with the Grid option.



Half Glazed Arch



Half Glazed Arch Grid





Door Colour: Slate Decorative Glass: Modena Door Colour: Very Berry Decorative Glass: Prairie

Door Colour: Sage Decorative Glass: Diamond Bevels Door Colour: Red









Door Colour: Azure





Door Colour: Cream White Decorative Glass: Reflections



Door Colour: Emerald Decorative Glass: Simplicity Zinc

23

Half Glazed


Traditional Doors




With its large glazed area, the Half Glazed lets light flood through. Also available in Grid and our unique integral blind options.



Half Glazed







Door Colour: Golden Oak Decorative Glass: Elegance





Door Colour: Green

Door Colour: Citrine Decorative Glass: Kensington



Door Colour: Moonshine with matching frame Decorative Glass: Reflections



Integrated Venetian Blind

Cleverly encapsulated within the insulated glass cavity, the Venetian blind provides a zero-maintenance solution to our Half Glazed door style. The blind can be easily raised, lowered and tilted using the unobtrusive fingertip control on the edge of the frame.







Door Colour: Olive Grove



Door Colour: Clay







25



3-Quarter Glazed

Traditional Doors

With its American style, the 3-Quater Glazed door is proving to be as popular here in the UK.







Bespoke glass designs are available to make sure you stand out from the crowd!



Door Colour: **Nimbus** Decorative Glass: **Horizon**



Door Colour: **Clotted Cream** Decorative Glass: **Montreal**



Door Colour: **Twilight** Decorative Glass: **Richmond**



Door Colour: Silver Grey Decorative Glass: Modena



Cottage Diamond

Traditional Doors



Unlike other 'cottage' doors in the market, the Cottage Diamond has a unique 'offset etched' detailing and comes in two glazing styles.



Cottage Diamond



Cottage 3 Diamond





Door Colour: Sandstone	Door Colour: Slate	Door Colour: Clotted Cream
lecorative Glass: Kensington	Decorative Glass: Greenwich	Decorative Glass: Simplicity
Shown with Cottage 3 Diamond opt	ion Door Colour: Wedgewood Decorative Glass: New Orleans	Shown with Cottage Square optic





Door Colour: **Sage** Decorative Glass: **Dorchester**

Cottage Mid

Traditional Doors





Unlike other 'cottage' doors in the market, the Cottage Mid has a unique 'offset etched' detailing and comes in two glazing styles.



Cottage Mid



Cottage Solid





Door Colour: Victory Blue
Decorative Glass: Prairie



Door Colour: **Irish Oak** Decorative Glass: **Dorchester Amber**



Door Colour: **Mushroom** Decorative Glass: **Elegance**



Door Colour: **Mulberry** Decorative Glass: **Trio Diamond**



Merion

Traditional Doors

The Merion is available with a complementary glass range designed specifically for this door style







Door Colour: White Decorative Glass: Clear



Door Colour: **Chartwell Green** Decorative Glass: **Kensington**



Door Colour: **Anthracite Grey** Decorative Glass: **New Orleans**



Door Colour: **Silver Grey** Decorative Glass: **Cotswold**



Door Colour: Putty Decorative Glass: Stippolyte



Door Colour: **Very Berry** Decorative Glass: **Satin**



Monza II Contemporary Doors

With its contemporary linear etched detailing, the Monza II is a stunning door available with contemporary glazing detail or as a solid door.

Door colours shown in this brochure should be used for guidance only. We have made every effort to match the colour and stain you see in the brochure so it's as close as possible to our paint when applied to the doors. Due to the nature of the product it is applied to, there is sometimes a difference between them which we cannot avoid. The colour, intensity and sheen level may differ from the paper print version and we do not accept any liability for this for whatever reason. To ensure that you are getting the right colour on your door, ask for your Frame Fast UK colour swatch today.










New Range of Patina Colours

The Monza II door range is now available in 6 unique patina stained handcrafted finishes, each base colour has a carefully selected complementary patina stain designed specifically to enhance the Monza's contemporary slab detailing.



Monza II Augusta Long

Grained Contemporary Doors



With its contemporary linear etched detailing, the Monza II is a stunning door available with contemporary glazing detail or as a solid door.



Monza II Augusta Long



Monza II Solid







Monza II Augusta

Grained Contemporary Doors



With its contemporary linear etched detailing, the Monza II is a stunning door available with contemporary glazing detail or as a solid door.




Monza II Augusta



Solid Option









Door Colour: Shadow

Door Colour: Military Grey



Monza II Square

Grained Contemporary Doors



With its contemporary linear etched detailing, the Monza II is a stunning door available with contemporary glazing detail or as a solid door.



Monza II Square 4



Monza II Square 3








Seminole

Grained Contemporary Doors





The Seminole is a very popular contemporary door design with an abundance of glazing options and positions.







Seminole 3



42



Oakmont

Grained Contemporary Doors







Oakmont





Door Colour: Moonshine
Decorative Glass: Stippolyte





Door Colour: Mulberry Decorative Glass: Satin



Door Colour: Nimbus Decorative Glass: Simplicity Zinc





Door Colour: **Silver Grey** Decorative Glass: **Tahoe (Black Only)**



Twin Moon

Grained Contemporary Doors

The facing curves of the glazing detail make a truly modern statement in the Chantilly door.



Door Colour: **Agate Grey** Decorative Glass: **Classic**



Door Colour: **Twilight** Decorative Glass: **Milan**









Vilamoura

Grained Contemporary Doors

1000

The inline slim glazing details on the Vilamoura door is inspired by the European door look.






Augusta

Grained Contemporary Doors

With its simple, slim glazed panel and parallel pull handle, the Augusta has a clean modern style.



Door Colour: **Bolero** Decorative Glass: **Matrix**



Door Colour: **Sage** Decorative Glass: **Reflections**



Door Colour: **Victory Blue** Decorative Glass: **Horizon**



Door Colour: **Citrine** Decorative Glass: **Simplicity**



Door Colour: **Slate** Decorative Glass: **Richmond**



Door Colour: **Very Berry** Decorative Glass: **Linear** Door Colour: **Clay** Decorative Glass: **Reflections**



Door Colour: **Olive Grove** Decorative Glass: **Trio Diamond**



Full Narrow

Grained Contemporary Doors

A full length decorative glass alternative to the standard Augusta.





Composite Sidepanel Options

For homes with larger openings, we offer a range of sidelight options to complement your door. This option is available with full, matching decorative glass. Size restrictions apply which are shown on page 76.





Dual Glazed

Dual Glazed Arch

Dual Glazed Rake (Left) Dual Glazed Rake (Right)

Full Narrow

Tops & Mids

Tops Only

Solid

Door Colour: **Agate Grey** Decorative Glass: **Beaumont**




Door Colour: **Shadow** Decorative Glass: **Reflections**



Door Colour: Anthracite Grey Decorative Glass: New Orleans








Decorative Glass Options

Decorative Glass transforms doors and makes a personal statement and we offer a range of styles to suit all budgets and tastes from the contemporary to the traditional. All our decorative glass is manufactured to the highest possible standards and can come as Energy Plus incorporating 'Low E' glass and Argon gas to give a centre pane 'U' value of 1.1 and to ensure that all our doors meet Door Energy Rating level of B as a minimum.



Aurora

Aurora is modernity at its best. Using the latest weld-free cameing technology in stunning matt black, Aurora is a modern take on decorative glass which will complement any contemporary door.



Bullseye

We have taken the traditional bullion and created a unit that is suitable for use in a modern door. With its deep, effective circular indentations, this will enhance any cottage style door.



Classic

Simple yet striking. The brilliant-cut and bevelled diamond shapes are set off against the subtly textured glass. A clean and simple design has proven to be one of our most popular designs.



The Beaumont is reminiscent of designs used in the Victorian period. It uses a combination of vibrant coloured glasses against a background of softly rippled glass, with blackened cames.



Cascata

Inspired by the ocean and the ripples of moving water, Cascata is a truly modern take on patterned glass. Light shimmers off the undulations to create a stunning decorative glass.



Crystal Flowers

Crystal Flowers combines intricate bevel work and soft water glass against a background of obscure etched glass. The central flower motif will make a stunning focal point for any door.





Chelsea

Combining our soft acid etched Difuso glass with the deeper texture of the sandblasted design creates a modern, striking glass prefectly suited for contemporary doors.



Deco

Exclusively commissioned by glass artisans, Deco uses a sophisticated frosted backing glass coupled with clear dividing lines that create a simple, elegant and highly desirable contemporary design.

For Bespoke Glass Design Options See Page 27


For Clear and Obscure Glass Options

See Page 55



Diamonds

A simple yet classic design that continues to be a favourite and complements anything from a country cottage to a smart town house. With a choice of either bevelled glass or six vibrant colourways, combined with a wide range of textured glass backing options, Diamonds is destined to become everyone's best friend. Available in: Blue, Green, Grey, Frost, Purple, Red or Clear Bevel



Dorchester

Genuine coloured Spectrum Glass with blackened cames combine to create this stunning leadlight design, reminiscent of the Victorian era. With Dorchester, you can now have all the benefits of traditional leadlights, with the performance and thermal properties you would expect in your door. Available in 3 border colours: Amber, Blue or Green



Eiger

This European style design is produced using high grade brushed stainless Inox elements, that are bonded to the centre pane of glass. This combination provides a unique contrast.



Flair

The sweeping polished zinc cames combine beautifully with the combination of the ever popular glue chip and Kasumi textured glasses to create a simple minimalist design option.



Greenwich

The concentric squares inside a band of sandblasted glass is a subtle take on our Tahoe design. The Difuso glass ensures high levels of privacy whilst maintaining light transmission.



Elegance

Create a timeless and stunning visual statement. Fluid lines, generous curves and inspirational design combine with extraordinary craftsmanship to produce an outstanding focus for your home.



Finesse

The delicate floral motifs of the Finesse design, combined with the glistening multi-faceted jewels, are guaranteed to transform the entrance to your home.



GridLite Etch Simulated divided lights create the look of individual panes of glass, whilst maintaining the performance benefits of a single double glazed unit.



Element

The bold rectangular bevelled glass pieces are set against a background of softly textured stippled and Chord™ glass to create the beautiful simplicity of our Element glass design.



Etch Squares

This European style design is produced using high grade brushed stainless Inox elements, that are bonded to the centre pane of glass. This combination provides a unique contrast.






The French range 'oozes' class with its elegant shape, beautiful curves and light refractive qualities and is rightfully one of our most popular options. The Turnberry door option also comes with the option of a coloured border which makes a dramatic statement in any home. Available in 4 border colours: Emerald, Onyx, Ruby or Sapphire



A sophisticated, contemporary design incorporating various glass textures with clear 'came' lines. Havana is a twist on lineal Art Deco period style.



Using the 'weld-free' chrome finish aluminium cames, combined with bevelled glass pieces and etched Millenium glass, Horizon is a truly stunning yet simple design.



Kensington

The Kensington range of glass is simplisitic, but elegant. The clear border combined with satin centre allows just the perfect amount of light to flood through the entrance of your home.



Milan

A modern yet understated, sleek decorative door glazing. A blend of deep cut glass bevels and 'reed' highly obscure backing glass combine perfectly to reveal an extremely alluring finish.



Modena

A modern twist on a traditional technique, Modena combines hand-cut textured glass pieces, contemporary fused glass elements and polished zinc cameing.



Reflections

Stunning black chrome cameing combined with satin and grey bevelled glass pieces, Reflections makes a striking statement encapsulated inside a double glazed unit for easy cleaning.



Linear

Combining etched glass and clear brilliant cut lines, Linear is the epitome of contemporary minimalist style. The etched glass offers a high level of privacy in your home.



Millennium

Millennium is a totally different and modern way of adding obscurity to any door. Lineal etched lines cascade down both sides of the glass offering a real depth and decorative dimension.



New Orleans The complex bevelled design combined with stunning textured glass creates a design with undoubted kerb appeal and 'Wow Factor'.



The multi-width lines of Difuso soft acid etched glass contrast beautifully with the deeper texture of the sandblasting to create a truly modern design.



Masterline

A contemporary glass, Masterline has an almost industrial feel with its strong bold lines. It is particularly suitable for use in contemporary door designs.



Murano

Inspired by the masters of elegance, the Murano 'oozes' Italian flair and charm. An imaginative fusion of linear motifs and bold sweeping curves, Murano is our most popular design. With the option of five colourways to complement your door colour, it creates a truly personal statement. Available in: Black, Blue, Green, Purple or Red.



Prairie

The purity of this linear range draws its inspiration from Frank Lloyd Wright. Hints of cubism come together with leading edge glass technology to create a wonderful multi-textured finish.



An imaginative fusion of linear design and bold sweeping curves. The Roma design with its sparkling glass bevels, are set against a background of etch-effect glass.



Matrix

Laser-cut stainless steel elements incorporated into a modern, polished zinc design. The striking steel pieces are offset against a background of 'Rain' glass and small bevelled elements.






Quartz

A stunningly simple design, Quartz is created using hand cut glass centres, that are polished and bonded within a clear border. The contrast offers a beautiful combination.





Simplicity The epitome of minimalism and clean good looks. With polished zinc or brass* cameing and an appealing multi-textured inset finish, this design looks at home in any setting.



Tahoe

By combining Fusion glass tiles with small stainless steel elements and etched glass, Tahoe is a strikingly modern glazing option that is ideally suited for contemporary doorsets. With a range of five colour options in the Fusion tiles, the glass can be manufactured to complement your door colour beautifully. Available in: Black, Blue, Green, Purple or Red.



Trio Diamonds

The finest quality of hand crafted decorative triple-glazing with a contemporary zinc finish. Luxury crystal cut bevels are sealed securely between 2 panes of safety glass to ensure good looks for many years to come.



Yukon Yukon is designed to focus on European styling that suits the door that surrounds them. Contemporary, clean, simple etched designs that have proved very popular.

Zinc Star

Simple in design, Zinc Art Star combines glue chipped star bevels with a zinc caming. The decorative bevelled elements stand out from the neutral obscure glass that surrounds them.

Clear or Obscure Glass Options

The majority of our door styles are also available in a standard range of 4 carefully selected Low-E toughened patterned glass options or Low-E toughened clear glass. (Laminated versions also available)



Minster Minster pays homage to historic hammered glass and is most suited to period homes or more traditional door styles.



Pinpoint/Stippolyte The timeless appeal of this stipple effect glass makes it one of our most popular options. The surface texture offers very high levels of obscurity and the design suits most door and house styles.



Rain/Cotswold

A more heavily textured pattern resembling water cascading over a surface. It is one of our most popular patterns and is especially suitable for doors that require higher levels of privacy.



Satin

Satin glass is an acid etched glass that offers high levels of privacy. It is a very neutral finish similar to sandblast and is ideal for use in both traditional and contemporary doors.

Decorative Glass Availability

With a multitude of glass designs, options and door styles to choose from, our decorative glass range allows you to personalise your home effortlessly.







Grained Traditional Doors	Dual Glazed	Dual Glazed Arch	Dual Glazed Rake	Craftsman	Moon and Mids	Moon Only	Moon Grid	Tops and Mids	Tops Only	Half Glazed Arch	Half Glazed Arch Grid	Half Glazed	Half Glazed Grid	3-Quarter Glazed	Cottage Diamond 1 & 3	Cottage Square	Cottage Mid	Merion
Aurora																		
Beaumont		•																
Bullseye																		
Chelsea																		
Classic																		
Crystal Flowers	•	•	•	•										•				
Deco																		
Diamonds	•	•	•															
Dorchester																		
Eiger																		
Elegance																		
Element																		
Etch Squares																		
Flair																		
Finesse																		
French																		
Greenwich																		
GridLite Etch																		
Havana																		
Horizon																		
Kensington																		
Linear																		
Masterline																		
Matrix																		
Milan																		
Millennium																		
Modena																		
Murano																		
New Orleans																		
Prairie																		
Quartz																		
Reflections																		
Richmond																		
Roma																		
Simplicity																		
Tahoe																		
Trio Diamond																		
Yukon																		
Zinc Star																		
							D	ecora	tive gl	ass av	vailab	le I .	🛦 Lin	nited o	olour	option	ns ava	ilable

Grained Contemporary Doors	Monza II Augusta Long	Monza II Augusta	Monza II Square	Seminole 3 / 4 / 5	Oakmont	Twin Moon	Vilamoura	Augusta	Full Narrow
Aurora									
Beaumont									
Bullseye									
Chelsea									
Classic									
Crystal Flowers									
Deco									
Diamonds									
Dorchester									
Eiger									
Elegance									
Element									
Etch Squares									
Flair				•		•	•		
Finesse									
French									
Greenwich									
GridLite Etch									
Havana									
Horizon	•	•						•	•
Kensington									
Linear	•			•			•		•
Masterline									•
Matrix	•	•		•			•	•	•
Milan									
Millennium				•					
Modena									
Murano									
New Orleans									
Prairie				•					
Quartz									
Reflections									
Richmond									
Roma						•			
Simplicity									
Tahoe									
Trio Diamond									
Yukon									
Zinc Star									

lnox Contemporary Doors	Barcelona	Nice	Lyon	Munich	Monaco	Paris / Biarritz
Aurora						
Beaumont						
Bullseye						
Chelsea						
Classic						
Crystal Flowers						
Deco						
Diamonds						
Dorchester						
Eiger						
Elegance						
Element						
Etch Squares						
Flair						
Finesse						
French		_	_			
Greenwich		-	2			
GridLite Etch						
Havana						
Horizon						
Kensington		-	-			
Linear						
Masterline						
Matrix				•	•	
Milan						
Millennium						
Modena						
Murano						
New Orleans						
Prairie						
Quartz						
Reflections						
Richmond						
Roma						
Simplicity						
Tahoe						
Trio Diamond						
Yukon						
Zinc Star						









Composite Door Sizing

Due to the number of PVC-u profiles available to produce our composite door, certain restrictions in size could apply. The sizes below are an estimation only of the typical range using a standard 70mm outer frame with a 50mm internal height and the definitive size range will be confirmed dependent on survey.

			Height with Standard PVC Threshold	Height with Low Alu Threshold	Width
	Cingle Deer	Minimum	2031mm	1986mm	860mm
	Single Door	Maximum	2130mm	2085mm	1030mm
(هدی					
NU	Door with Single	Minimum	2031mm	1986mm	1330mm
	Composite Sidelight	Maximum	2130mm	2085mm	1500mm
	Door with Single	Minimum	2031mm	1986mm	1110mm
	Glazed Sidelight	Maximum	2130mm	2085mm	2440mm
	Door with Double	Minimum	2031mm	1986mm	1800mm
	Composite Sidelight	Maximum	2130mm	2085mm	1970mm
	Door with Double	Minimum	2031mm	1986mm	1340mm
	Glazed Sidelight	Maximum	2130mm	2085mm	3850mm

Part M Complia	nce		Existing Buildings	New Buildings
	Door Width Compliance	Frame Size	960mm	1010mm
G	for Wheelchair Entry	Minimum Clear Opening	775mm	825mm

Door Style Exceptions

All door styles calculated with low aluminium threshold	Maximum Height	Minimum Height	Maximum Width	Minimum Width
Cottage	2085mm	1986mm	1030mm	Solid: 810mm Half Glazed: 860mm
Craftsman/3-Quarter Glazed	2085mm	1986mm	1030mm	888mm
Monza Solid and Glazed	2085mm	1986mm	1030mm	866mm
Side Panels	2135mm	2040mm	460mm	460mm

* Dependent upon glazing position(s)

Technical Specifications

DOORCO 44mm Door

- Grained GRP SMC skins are available in a wide variety of styles and colours including wood stains
- Stiles and Rails are manufactured from a water-resistant polymer
- > LVL is used as the main internal reinforcement
- > Skins and sub frame are bonded with a Urethane Adhesive Resin
- The door is filled with CFC-Free Polyurethane Foam density 44.5 - 45.5kg/m³
- > Superior heat and sound insulation
- Complimentary choice of grained reglazeable cassettes
- > Centre Pane Value of approximately 0.44
- > Doors have exceeded the requirements of PAS24
- > Q-Marked with full manufacturing traceability

Glass

All the double and triple glazed units used in our doors are manufactured to the highest standard and come with internationally recognised accreditations for performance, strength and thermal efficiency.

High Performance Units

All units are made with toughened glass to comply with EN12150, the International standard for safety glass. All units are manufactured to the EN1279 standard for quality of seal and life expectancy and come with a manufacturer's 10 year warranty.

Thermally Efficient

All the standard glass units in our range have insulating features as standard. They are manufactured using Pilkington K low emissivity glass and the airspace is filled with Argon gas to give industry leading thermal efficiency. In addition, we only use warm edge spacer systems including Superspacer and DecoSeal.

Security and/or Safety Option

Most glazing options can be supplied with an upgrade where the outer pane of toughened glass is replaced with laminated glass which holds together when shattered.

Care and Maintenance

Your new door should keep safe and secure for years to come however with all products and especially those that are exposed to the elements we recommend that you carry out a care and maintenance routine.

- > Door frames should be washed with warm soapy water, however stubborn stains can be removed using specialist PVC-u cleaners and by following the manufacturers' guidelines.
- The door leaf should only be cleaned using warm water or non-aggressive composite door wipes. No solvent-based product or abrasives should be used as these will damage the surface of the skin.
- > External glass should be cleaned with warm soapy water and cleaned with a proprietary glass cleaner.
- Hardware can be cleaned with a mild detergent and wiped clean.
 No harsh chemicals or abrasives should be used.
- Maintenance of the door may be required to maintain any guarantees from the installer. Hinges should be lubricated with engineering oil. Cylinders can be lubricated with Teflon-based products only, as other oils may cause degradation. If necessary, a small amount of lubricant can be applied to the moving parts such as letterplates, handles and knockers.